Corvus

OR-K-CV1

The Planetary line of Orbital Express TrussTM features over 40 professionally designed "off-the-shelf" kits for a variety of booth sizes and configurations. Each kit comes complete with all the parts, fixtures and fittings you need to create a successful exhibit, including (depending on the kit) low voltage spotlights and adjustable tabletops. A benefit to this versatile system is that it enables you to reconfigure kits in multiple ways and combinations using the same parts. Orbital Express Truss can also be easily customized!



We are continually improving and modifying our product range and reserve the right to vary the specifications without prior notice. All dimensions and weights quoted are approximate and we accept no responsibility for variance. E&OE. See Graphic Templates for graphic bleed specifications.

features and benefits:

- Kit includes:
- 36 x 6-way junction boxes
- 8 x 24" straight truss lengths
- 20 x 36" straight truss lengths
- 16 x 46" straight truss lengths
- 22 x 45° curved truss lengths
- 12 x 90° curved truss lengths
 1 x full set of quicklock connectors
- 6 x adjustable tabletops
- 20 x 50 watt spotlights
- 4 x OCF molded cases
- 1 x OCT molded case

- 20' x 20' kit size
- Custom appearance
- Tooless assembly
- Simple twist and lock design
- 5 year warranty against manufacturer defects

dimensions:

Hardware: Graphic with end caps: Fits in a 20' x 20' space Refer to related graphic template for specific information on sizes and bleeds. Dye-sublimated graphic require different bleed than UV. Visit www.exhibitors-handbook.com/ graphic-templates **Shipping:** 4 OCF cases (each case): 51"w x 51"h x 23"d 1295mm(w) x 1295mm(h) x 584mm(d) 1 OCT case: 51"w x 48"h x 42"d 1295mm(w) x 1219mm(h) x 1067mm(d) Approximate weight: 1355 lbs / 615 kgs additional information:

Graphic materials:

Dye sublimated or UV panels

Tabletops (each): max weight = 25 lbs / 11.34 kgs

Lumina 1, 50 watt spotlight

*Kit does not include monitor or monitor mount

- Tabletop color options: (if applicable)

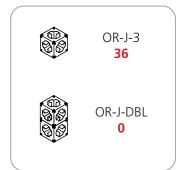


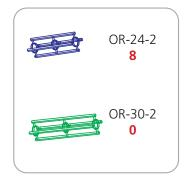


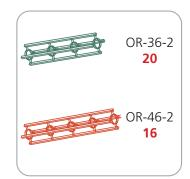


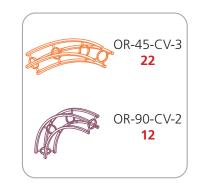


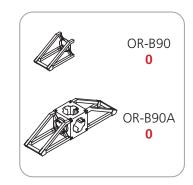
CORVUS PIECE COUNT:







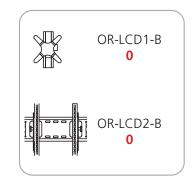


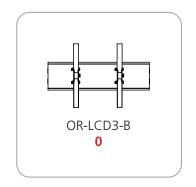




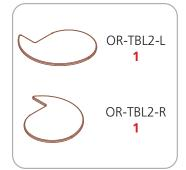


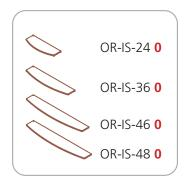


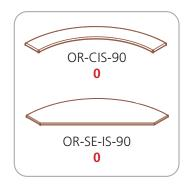


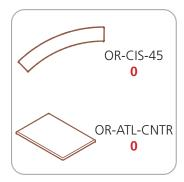




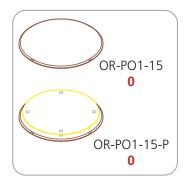


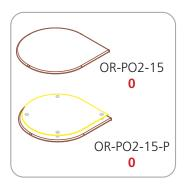


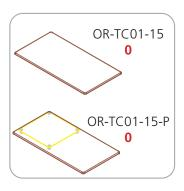


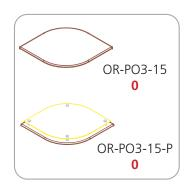


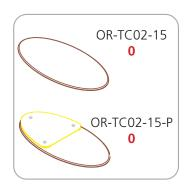
CORVUS TABLETOP ACCESSORY PIECE COUNT:

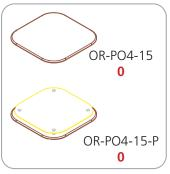


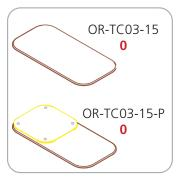


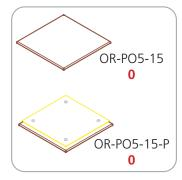


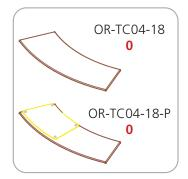












CORVUS CASE COUNT:



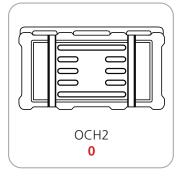




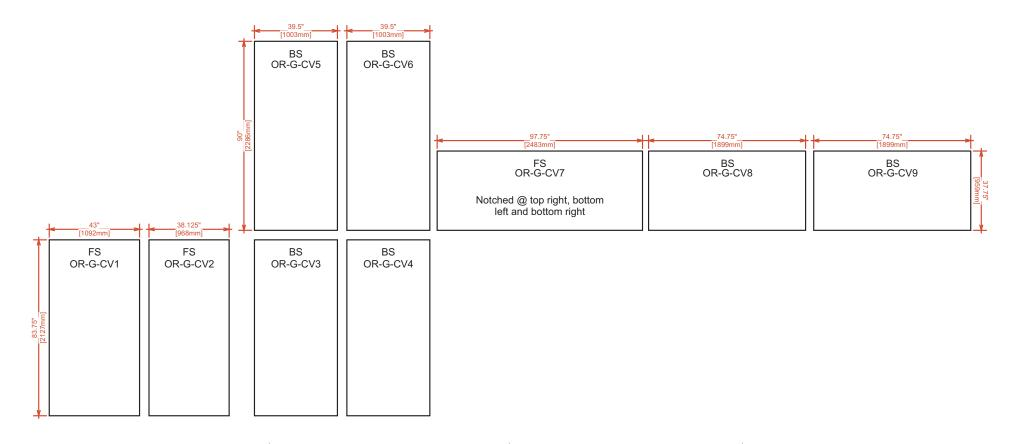








CORVUS GRAPHIC SPECS: AVAILABLE GRAPHICS – UV & DYE SUBLIMATION



Acceptable File formats:

Illustrator CS6 or below Photoshop CS6 or below

Art time will be charged if files need to be fixed or altered to meet guildlines. When sending files please be sure to include all support art (fonts, linked images, etc.)

Font Specifications:

Fonts must be converted to outlines.

Bleeds:

All orbital truss graphics require specifics bleeds. The sizes listed above represent the finished graphic size. Please keep all logos, type and critical information at least 1" in from each edge of the finished graphic.

Dye Sublimation: 2" bleed around the perimeter.

UV: 1/2 bleed around the perimeter.

Color:

All files are printed as CMYK format. All critical Pantone colors need to be called out in the file or specified on the order as Coated or Uncoated swatches.

Resolution:

All raster files (either print files or linked files) must be at 100-120 pixels per inch at 100%

Finishing Details:

When graphics are notched, a 7/8" square is cut in the appropriate location.

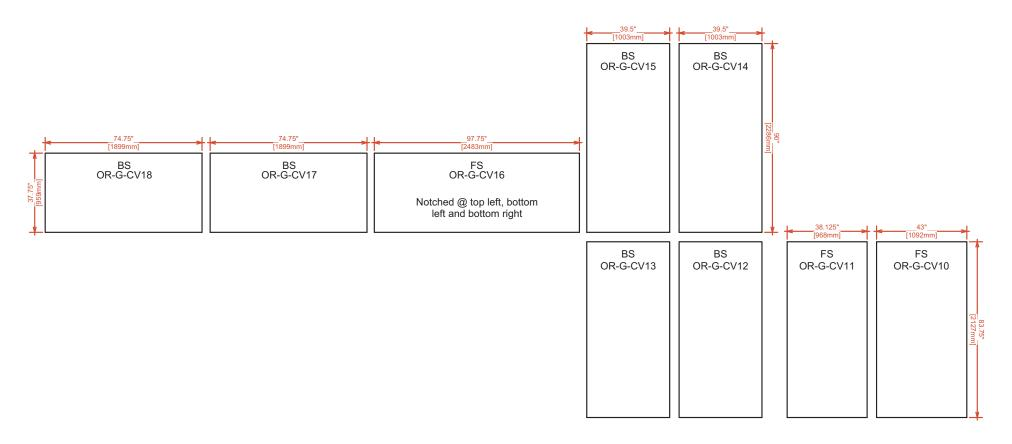
FS: Graphics mounted to front of truss system

BS: Graphics mounted to back of truss system

Dye Sublimation graphics are attached to truss with velcro. UV panels are attached to truss with magnet.

To ensure quality, please note:

CORVUS GRAPHIC SPECS: AVAILABLE GRAPHICS – UV & DYE SUBLIMATION



Acceptable File formats:

Illustrator CS6 or below Photoshop CS6 or below

Art time will be charged if files need to be fixed or altered to meet guildlines. When sending files please be sure to include all support art (fonts, linked images, etc.)

Font Specifications:

Fonts must be converted to outlines.

Bleeds:

All orbital truss graphics require specifics bleeds. The sizes listed above represent the finished graphic size. Please keep all logos, type and critical information at least 1" in from each edge of the finished graphic.

Dye Sublimation: 2" bleed around the perimeter.

UV: 1/2 " bleed around the perimeter.

Color:

All files are printed as CMYK format. All critical Pantone colors need to be called out in the file or specified on the order as Coated or Uncoated swatches.

Resolution:

All raster files (either print files or linked files) must be at 100-120 pixels per inch at 100%

Finishing Details:

When graphics are notched, a 7/8" square is cut in the appropriate location.

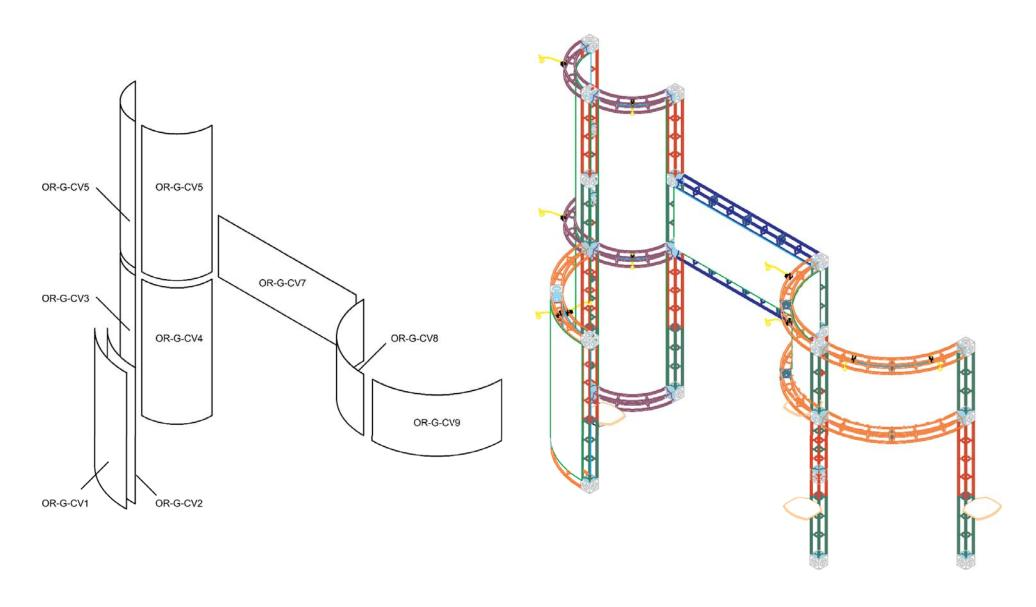
FS: Graphics mounted to front of truss system

BS: Graphics mounted to back of truss system

Dye Sublimation graphics are attached to truss with velcro. UV panels are attached to truss with magnet.

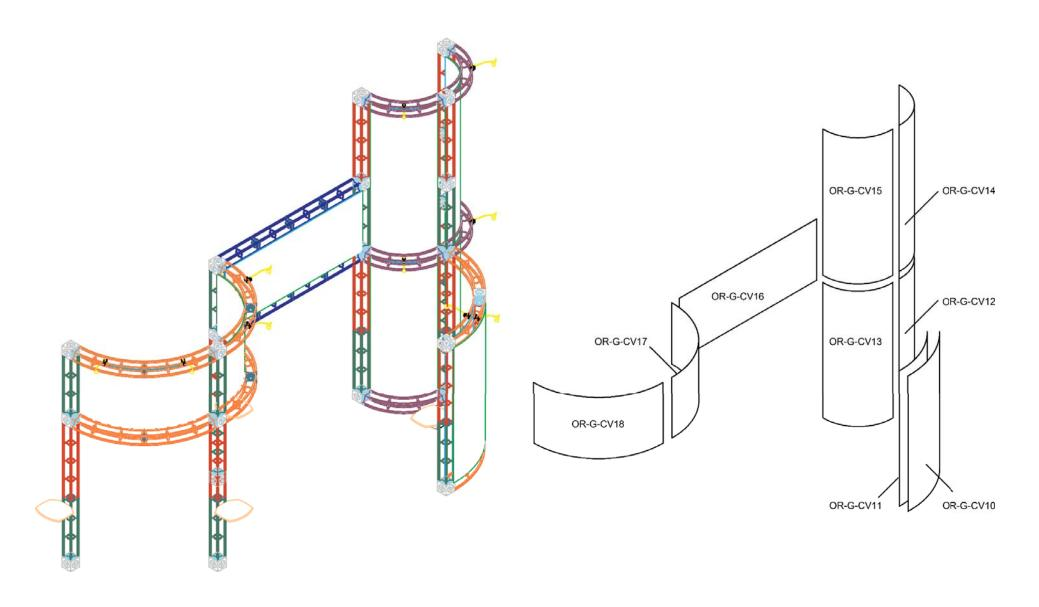
To ensure quality, please note:

CORVUS GRAPHICS:

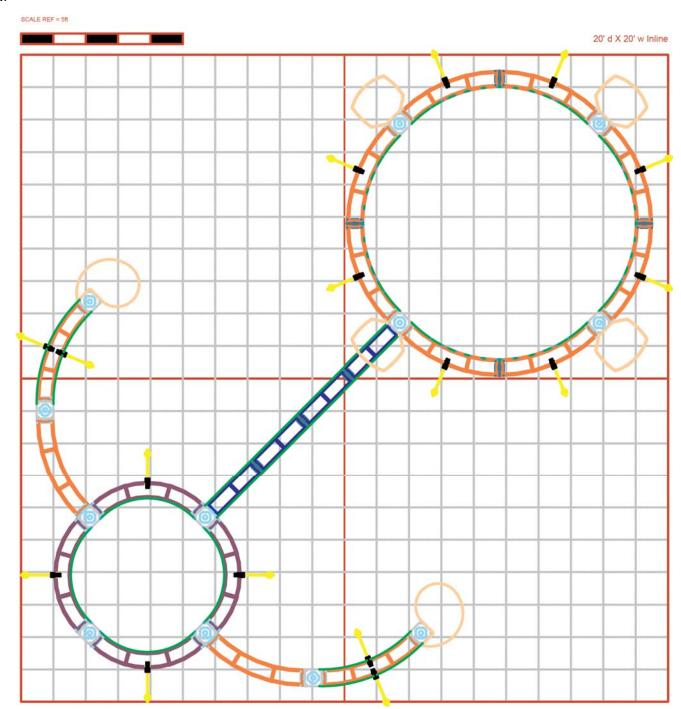


To ensure quality, please note:

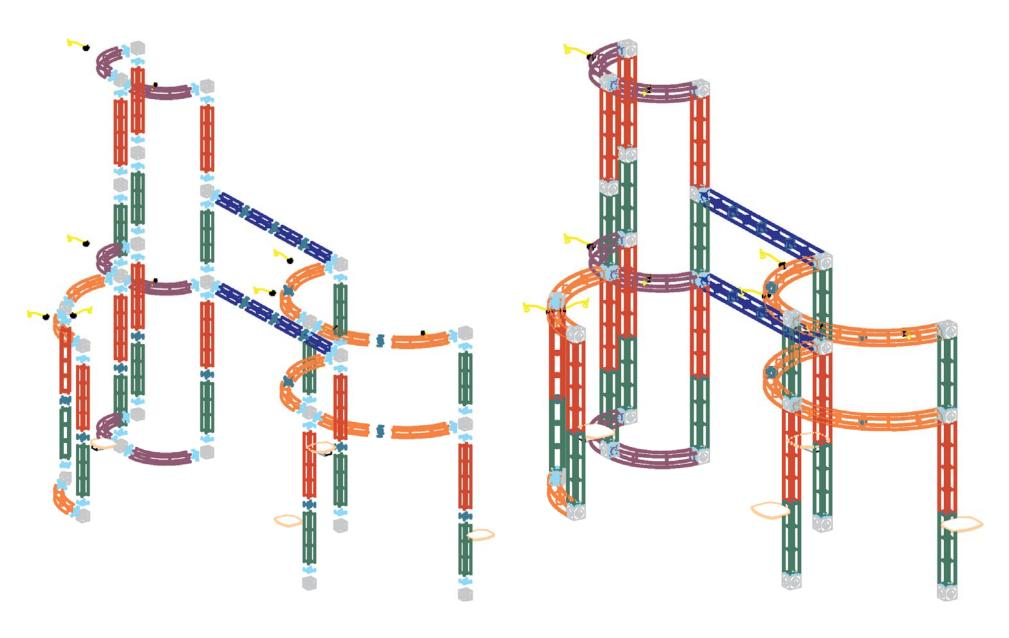
CORVUS GRAPHICS:



To ensure quality, please note:

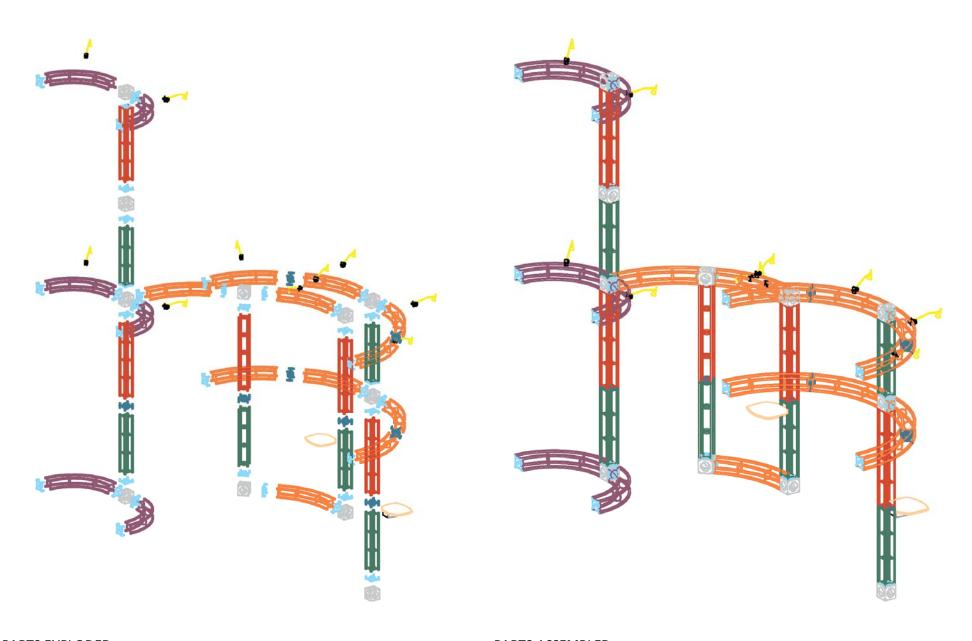


CORVUS COLOR CODED PARTS:



PARTS EXPLODED PARTS ASSEMBLED

CORVUS COLOR CODED PARTS:



PARTS EXPLODED PARTS ASSEMBLED