EZ TUBE CONNECT 10FT KIT B (3'X4'X3')

PRODUCT CATEGORY: EZ FABRIC DISPLAYS PRODUCT CODE: EZCNCT-10KIT-B-3X4X3









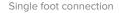




WHEN X









Double foot connection

Foot Dims 3 1'/8" x 18 3/4"

PRODUCT DESCRIPTION

Modular has officially met tube frames! EZ Tube Connect modular tube display system lets you configure multiple shapes, sizes and frames. EZ Tube Connect lets you choose from straight, round or slant top shapes, 90" or 96" frame heights, and 2ft, 3ft, 4ft, 5ft, 8ft and 10ft frame widths. Each EZ Tube Connect frame easily connects, using aluminum tubing with push button snaps to lock and to attach to feet. Feet have two mounting points to connect frames side-by-side. Customize single- or double-sided stretch fabric graphics that pulls over frames and zips closed underneath. Medium Hard Case included. (Medium Hardcase Graphic optional)

| DISPLAY DIMENSIONS | 120"W x 90"H x 18.75"D |
|--------------------|------------------------|
| GRAPHIC SIZE 3FT | 37"W x 89.5"H |
| GRAPHIC SIZE 4FT | 49"W x 89.5"H |
| GRAPHIC SIZE MHC | 62.375"W x 32.25"H |
| | |

GRAPHIC MATERIAL

Stretch Fabric

GRAPHIC FINISHING

Sewn on left, right and top with zipper on the bottom

DISPLAY CONSTRUCTION

34mm Aluminum Tubing

SHIPPING WEIGHTS & DIMENSIONS

| Shipping Weight | 62 lbs (frames and graphics) |
|---------------------|------------------------------|
| Shipping Dimensions | 22"W x 39"H x 17"D |

LARGE QUANTITY FREIGHT

| Freight Shipping | 8 boxes per 48"L x 40"W x 43"H skid |
|------------------|-------------------------------------|
| Freight Weight | 512 lbs (frames & graphics) |

GRAPHIC TURN AROUND TIME

2 business days after proof approval (up to 2 kits)

AVAILABILITY | Pacific Fulfillment Center





Connecting Clip






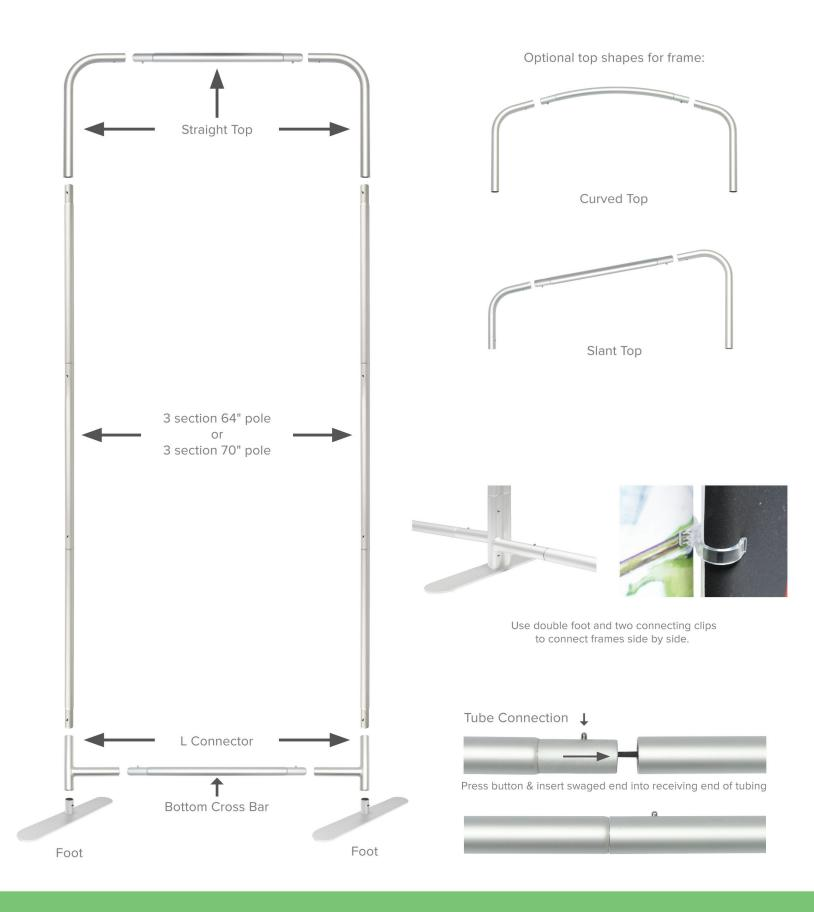


Includes qty 1 Medium Hard Case Case Inside Dimensions: 20.5"W x 32.5"H x 12"D

PARTS LIST



SETUP INSTRUCTIONS



TEMPLATE







BACK





