2.5FT X 7.5FT LUMIÈRE LADDER LIGHT INSTRUCTIONS

LUMIERE LIGHT WALL




Step 1




a. Hang ladder lights by placing the brackets on the top and bottom of the frame.

Step 3



c. Place transformers on the bottom of the frame by snapping onto the cross sections.

Step 5




e. Then connect male power cord and female transformer connector cord together.

Step 2



b. Snap brackets onto the ladder lights on each side. Then place brackets on the top and bottom middle cross sections of the frame.

Step 4



 $\boldsymbol{d.}$ Connect transformer cord and ladder light cord together.